

International Journal Of

# Recent Scientific Research

ISSN: 0976-3031 Volume: 7(5) May -2016

COMPARATIVE EVALUATION OF ESCHERICHIA COLI AND BACILLUS CEREUS PRODUCTION POTENTIALS OF ACETIC ACID UNDER OPTIMIZED FERMENTATION CONDITIONS

> Hala F. William, Aya A. Murad, Lmaiaa S Shaker, Shaimaa M Abo El Magid and Osama S Hassan



THE OFFICIAL PUBLICATION OF INTERNATIONAL JOURNAL OF RECENT SCIENTIFIC RESEARCH (IJRSR) http://www.recentscientific.com/ recentscientific@gmail.com



Available Online at http://www.recentscientific.com

International Journal of Recent Scientific Research Vol. 7, Issue, 5, pp. 10999-11002, May, 2016 International Journal of Recent Scientific Research

# **Research Article**

# COMPARATIVE EVALUATION OF *ESCHERICHIA COLI* AND *BACILLUS CEREUS* PRODUCTION POTENTIALS OF ACETIC ACID UNDER OPTIMIZED FERMENTATION CONDITIONS

# Hala F. William<sup>1</sup>, Aya A. Murad<sup>1</sup>, Lmaiaa S Shaker<sup>2</sup>, Shaimaa M Abo El Magid<sup>2</sup> and Osama S Hassan<sup>1</sup>

<sup>1</sup>Faculty of Biotechnology- October University for Modern Sciences and Arts <sup>2</sup>Pilot Plant unit –VACSERA

#### **ARTICLE INFO**

#### ABSTRACT

#### Article History:

Received 19th February, 2016 Received in revised form 12<sup>th</sup> March, 2016 Accepted 26<sup>th</sup> April, 2016 Published online 28<sup>th</sup> May, 2016

#### Keywords:

*E. coli, Bacillus cereus,* fermentation, growth rate, acetic acid.

*Escherichia coli* remains of the best-established production organism in industrial biotechnology. *Bacillus Cereus* is a recognized human pathogenic bacterium, which can colonize in the human intestine and frequently implicated in cases of foodborne poisoning. The goal of this work focused on production of acetic acid for it's important and benefit uses in different industrial products. The aerobic fermentation was run on media containing glucose and supplied with some minerals to increase the growth rate. The uptake of glucose was converted into biomass and acetic acid. The results of this work indicated that, the using of glucose and minerals increased the growth rate. The dry cell weight was 3.5 g/l, 2.9 g/l and the acetic acid concentration was 30 mg/ml, 4.33 mg/ml in case of *E. coli* and *B. Cereus* respectively. These data indicated that the fermentation culture of *E. coli* can be industrially used for production of a high yield of acetic acid than *B. Cereus*.

**Copyright** © Hala F. William *et al.*, 2016, this is an open-access article distributed under the terms of the Creative Commons Attribution License, which permits unrestricted use, distribution and reproduction in any medium, provided the original work is properly cited.

# **INTRODUCTION**

Escherichia coli was the first and is still one of the most commonly used production organisms in industrial biotechnology. The Enterobacteriaceae, such as E. coli, Salmonella and Shigella, could decompose hexose into ethanol, succinic acid, 2,3-butanediol, lactic acid, acetic acid, formic acid and carbon dioxide. Although these bacteria are gramnegative, non-spore formers, their associated fermentation pathways are similar to those of B. cereus. Aerobic high cell density cultures of E. coli are most frequently used to arrive at high biomass yields and high metabolite concentrations (Vandamme and Soetaert, 2007). A major problem encountered with E. coli cultures is acetate production, which can retard growth and product formation (Luli and Strohl, 1990). Acetic acid produced in high cell density E. coli fermentation inhibits cell growth and product synthesis. Bacillus cereus can metabolize a variety of compounds including carbohydrates, proteins, peptides and amino acids for growth and energy. Some of the major product produced from carbon sources such as sucrose or glucose include L- lactate, acetate, formate, succinate and ethanol (de Been et al., 2007). Bacillus cereus requires glucose for growth and consequently to form organic acids, glucose was used as the only carbon source for the fermentation. The metabolic characteristics of the bacterium and the production of its final products including volatile

metabolites. The major products under aerobic condition were 2,3- butanediol and carbon dioxide, and the minor products were acetic acid, lactic acid, glycerol, ethanol, formic acid and succinic acid (Wang and Wang, 2002).

# **MATERIALS AND METHODS**

#### Organism and inoculum preparation

Both *Escherichia coli* (code NRRN 3008) and *Bacillus Cereus* were kindly supplied from National research center. Then, the strains were reconstituted and streaked on trypticase soya agar media. A loopful from each of the overnight growth of *B. Cereus* and *E. coli* were transferred to 300 ml tryptone soya broth medium and incubated at  $37^{\circ}$ C with vigorous shaking 200 rpm for 18 h; cell growth was checked by measuring optical density (OD) of the culture at absorbance at 600 nm and purity was checked by Gram stain.

#### Culture

A 5% of the primary culture was transferred to three litters of base fermentation medium (40 g casein hydrolysate, 7.5 g potassium dihydrogen phosphate, 7.5 g disodium hydrogen phosphate, 0.85g dipotassium sulphate) were dissolved in distilled water to make the volume up to 1000 ml and steam sterilized at 121 C for 20 min and incubated for 24 h according to Kleman *et al.*, 1991.

#### **Glucose-salts** solution

This solution contained 0.17 g of  $MgSO_4$  .7H<sub>2</sub>O, 0.5 g glucose and 0.8 ml /l trace elements 100 ml distilled water were sterilized as previous and added the fermentation base medium at room temperature.

#### Trace elements

The trace elements solution was prepared according to Pan *et al.*, 1987 with little modified ( $40MgSO_4.7$  H2O, 10 g MnSO<sub>4</sub>. H<sub>2</sub>O, 28.25g AlSO<sub>4</sub>.18H<sub>2</sub>O, 2g ZnSO<sub>4</sub>. 7H<sub>2</sub>O, 1g CuCl<sub>2</sub>.2H<sub>2</sub>O and 0.5g H<sub>3</sub>BO<sub>4</sub>) dissolved in one litter 5N HCl. The final volume of the initial medium was 3.3 liters (3.0 L of base medium, 0.1 liter of glucose-salts solution, and 0.2 liter of inoculum).

#### Fermentation

Fermentation conditions were according to Kleman *et al.*, 1991shown in table (1).

Table 1 Fermentation Data Sheet table

Item	Culture 200 ml	
Seed Volume		
Agitation	500 rpm	
Temperature	37 C	
Air Flow	5 L /min	
Dissolved Oxygen (DO)	Air saturation by automatic adjustment of the impeller speed and air flow.	
рН	7.0 was adjusted by using 25% ammonia solution	
Antifoam	0.5 ml/l was added of antifoam.	

#### Inoculation

The plug was removed from the inoculation port. The inoculum was removed aseptically from its flask using inoculation syringe. The inoculum was injected through the septum in the inoculation port. The plug was reinstalled in the port. When the whole lot of the liquid media is ready about three L for each fermentor, i.e., the pH adjusted to 7.0 and add a 5% inoculum. Purity testing of the inoculum was confirmed by gram stain. The growth of the cultures takes place at 37°C with shaking incubator 500 rpm for each fermentor for 24 hrs and sampling was collected at 2 h intervals.

#### Harvesting

The culture had been harvested from late stationary phase culture grown for 24h at 37°C. The cultures were harvested after purity testing of the inoculum is examined and centrifuged at 3000 for 30 minutes for clarification. The supernatant was collected and sterilized through Millipore 0.22  $\mu$ m stericup USA. The cells, on the other hand, were pooled and kept frozen (Collier and Kandel, 1971).

#### Estimation of dry cell mass

Cell concentration was expressed as dry biomass weight per liter (g/l) after centrifugation of 3 L culture, followed by pellet drying at 60 °C for 48 h (Barugue-Ramos *et al.*, 2005).

### Estimation of acetic acid

#### HPLC conditions of acetic acid

The filtrate was subjected to separation by using HPLC with the following condition: the mobile phase at flow rate 1

ml/min; was Methanol to water 80:20. Agilent 1100 series (Waldborn, Germany), quaternary pump (G1311A), Degasser (G1322A), Thermostated Autosamples (G1329A), variable wave length detector (G1314A); and column: Zorbax 300SB  $C_{18}$  column (4.5 X 250 mm) (Agilent Technologies, USA). Injection was carried out at wave lengths 210 nm for separation.

# RESULTS

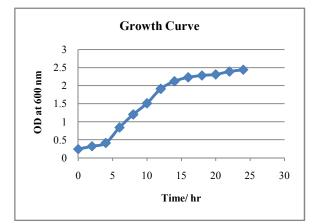
The Gram stained smear of each *E. coli* and *B. Cereus* was utilized as indicator for the purity of the culture and demonstrated the morphological characteristic. *E. coli* was Gram negative bacilli and *B. Cereus* was Gram positive bacilli. The summary of results culture batch of *E. coli* and *B. Cereus* were described in table (2) below.

Table 2 Summary of experimental results obtained with
cultures batches.

	Batch E. coli	Batch B. cereus
Dry cell mass g/L	3.5 g/L	2.9 g/L
Supernatant of culture	2400 ml	2250 ml
<b>Optical Density</b>	2.44	1.857

#### Estimation of bacterial growth

As shown in figure (1) and figure (2), Bacterial growth for the batch fermentation of *E. coli* and *B. cereus* were estimated, and were drawn using optical density versus time.



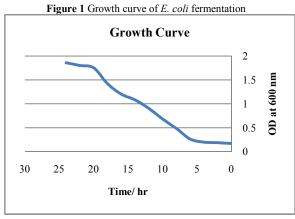


Figure 2 Growth curve of *B. Cereus* fermentation. Estimation of acetic acid

The quantity of acetic acid was determined for the supernatant of each *E. coli* and B. *Cereus* using HPLC, the concentration of

acetic acid for *E. coli* was 30 mg/ml and concentration of acetic acid for *B. cereus* was 4.33 mg/ml, the data represented in fig.(3), (4) and fig. (5).

Kleman (Kleman *et al.*, 1991,). The dry cell mass for *E. coli* was 3.5 g/L while dry cell mass for *B. cereus* was 2.9 g/L.

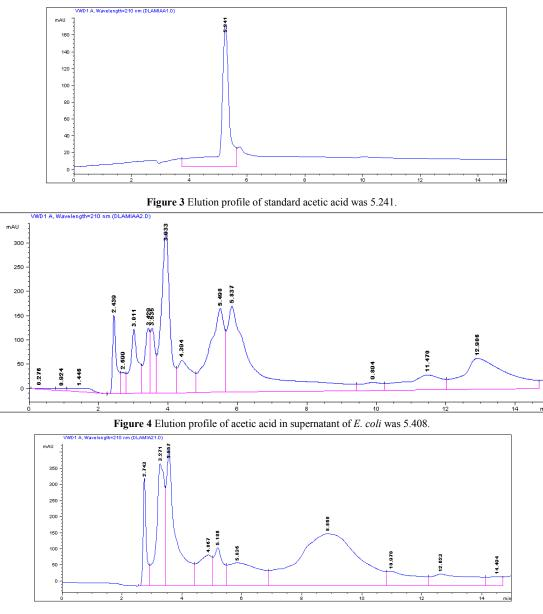


Figure 5 Elution profile of acetic acid in supernatant of B. cereus was 5.186.

## DISCUSSION

*Escherichia coli* was one of the most commonly used production organisms in industrial biotechnology. The goal of this work focused on production of acetic acid for it's important and benefit uses in different industrial products. Formation of acetate in *E. coli* cultures under fully aerobic conditions can be caused by two phenomena. On the other hand, a lack of dissolved oxygen activates the fermentation pathways causing acetate excretion. This referred to as mixed-acid fermentation. On the other hand, this acetate excretion is also due to a metabolic overflow mechanism, caused by an imbalance between the rapid uptake of glucose and its conversion into biomass and products, diverting acetyl-CoA from the TCA-cycle toward acetate (Akesson *et al.*, 1999; Soetaert and Vandamme 2007). In the present study, we have the inoculum of each *E. coli* and *B. cereus* was prepared according to

The growth and dry cell mass of *E. coli* was obtained high than *B. cereus*; these results were agreement with. On the other hand, the concentration of acetic acid in *E. coli* was 30 mg/ml these results agreement with (Kleman *et al.*, 1991; Luli and Strohl, 1990) who reported that the concentration of acetic acid reached approximately 1.5 to 3.1 g/l. On the other hand, the concentration of acetic acid in *B. cereus* was 4.33 mg/ml these result agreement with (Caldwell, 1995; Wang and Wang, 2002) who reported that the concentration of acetic acid was minor product. These data indicated that the fermentation culture of *E. coli* can be industrially used for production of a high yield of acetic acid than *B. Cereus*.

#### Acknowledgments

We would like to express the deepest appreciation to our Dean of faculty of Biotechnology of M.S.A university prof. Ayman Diab for helping and Encouragement us all the time during our project, we are Fortunate to have Dr. Gehan Safwat as our advisor. She has been our mentor and inspiration all along the years .This work supported by VACSERA under supervision of Dr. Aly Fahmy (the head of research and development sector (VACSERA) we thank both of Samah Gomaa and Gehan Abdel Aziz in pilot plant unit for them technical assistance during these work. special thanks to Beshoy Maher for his supporting, Last but not least, we would like to thank our family and friends for their tolerance, encouraging us during this project.)

# References

- Akesson M., Karlsson E., Hagander P., Axelsson J., Tocaj A. (1999): On-line detection of acetate formation in *Escherichia coli* cultures using dissolved oxygen responses to feed transients. Biotechnol Bioeng 64: 590-598.
- Barugue-Ramos J., Hiss H., Arauz L., Mota R., Ricci-silva M., da Paz M.,
- Tanizaki M., Raw I. (2005). Polysaccharise production of Neisseria menengitidis
- (Serogroup C) in batch and fed batch cultivations. Biochem eng J. 23:231-241.
- Caldwell, D.R. (1995): Microbial physiology and metabolism. Wm. C. Brown Publ. Inc. USA. pp.133-140.
- Collier, R. and Kandel, J. (1971): Structure and activity of diphtheria toxin I thiol- dependent dissociation of a fraction of toxin into enzymically active and inactive. J Biol Chem 246: 1496-1503.

- Cruicksbanket R.; Duguid J.; Marmion B. and Swain R. (1975). Stainning method, tests or identification of bacteria. In the practice of medical microbiology,
- Cruicksbank R.; Duguid J.; Marmion B. and Swain R. (eds). Twelveth edition.
- Volume 2, Churchill living stone, Edinburg, London, new York, pp 31-157, 170-189 and 444-448.
- de-Been, M.; Zwietering, M.; Moezelaar, R. and Abee, T. (2007): "Metabolic capacity of *Bacillus cereus* strains ATCC 14579 and ATCC 10987 interlinked with comparative genomics". Environment. Microbiol.
- Kleman, G.; Chalmers, J.; Luli, G. and Strohl, W. (1991): A predictive and feedback control algorithm maintains a constant glucose concentration in fed-batch fermentations. Appli. Environment. Microbial. 57: 910-917.
- Luli, G. and Strohl, W. (1990): Comparison of growth, acetate production, and acetate inhibition of *Escherichia coli* strains in batch and fed-batch fermentations. Appli. Environment. Microbial. 56: 1004-1011.
- Pan, J.; Rhee, J. and Lebeault, J. (1987): Physiological constraints in increasing biomass concentration of *Escherichia coli* B in fed-batch culture. Biotechnol. Lett. 9: 89-94.
- Vandamme, W. and Soetaert, E. (2007): Minimizing acetate formation in E. coli fermentations. J Ind Microbiol Biotechnol 34: 689-700.
- Wang, J-C and Wang, H-H (2002): Fermentation products and carbon balance of Spoilage *Bacillus cereus*. J food and drug analysis 10: 64-68.
- Zawada, J.and Swartz, J. (2005): Maintaining rapid growth in moderate- density *Escherichia coli* fermentations. Biotech. Bioeng. 89: 407-415.

\*\*\*\*\*\*

#### How to cite this article:

Hala F. William *et al.*2016, Comparative Evaluation of Escherichia Coli And Bacillus Cereus Production Potentials of Acetic Acid Under Optimized Fermentation Conditions. *Int J Recent Sci Res.* 7(5), pp. 10999-11002.

